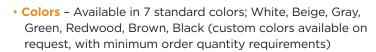






The SoliTube™ Slat product, exclusively from Slat Warehouse, is designed to provide maximum privacy in 2" chain link mesh. The body of the SoliTube™ Slat is a double-wall, flat tubular extrusion formulated in High Density Polyethylene (HDPE), with properties and additives to ensure color and functionality for many years. The privacy fins on each side, are formulated with a durable, yet flexible, Thermal Plastic Elastomer (TPE) which gently molds around the knuckles formed in the chain


link wire providing from 90% to 100% privacy in 2" mesh chain link. And though the unique fins of the SoliTube™ Slat will securely hold the slat in place, the Viper Channel™ is also included in every package, ensuring the added security of the SoliTube™ Slat staying level and in-place for years to come.



- Heights Available in heights of 4', 6', and 8' (for fences taller than 8', it is recommended that shorter slat lengths are stacked on top of each other to allow for reasonable installation effort)
- Packaging Each package contains 82 pieces, sufficient to cover 10 lineal feet of chain link fence. Also contained in the package are 3 Viper Channel™ pieces 42" in length (allowing for 10' of coverage with 6" for spare)
- Warranty See warranty details for limited 30-year coverage







POLYMER TECHNICAL PROPERTIES

HDPE (High Density Polyethylene)

BODY PROPERTIES Melt Index: .080 Density: .953

Minimum Temperature: -75°F Maximum Temperature: 190°F Tensile Strength: 4,000 psi

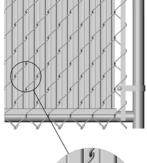
TPE (Thermoplastic Elastomer)

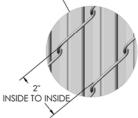
FIN PROPERTIES Melt Index: .890 Density: .890

Minimum Temperature: -75°F Maximum Temperature: 190°F Tensile Strength: 2,470 psi

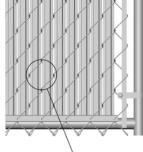
SOLITUBE SLATSTM PRIVACY COMPARISON SLAT WIDTH = 1 ⁷/₁₆ (1.437")

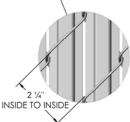
2" DIAMOND CHAIN-LINK APPROX. PRIVACY FACTOR ~98%





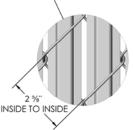
2 1/4" DIAMOND CHAIN-LINK APPROX PRIVACY FACTOR ~95%





2 %" DIAMOND CHAIN-LINK APPROX PRIVACY FACTOR ~80%







NOTE: CHAIN-LINK DIAMOND SIZES MAY HAVE SLIGHT VARIATIONS BETWEEN MANUFACTURERS















BROWN

BLACK

BEIGE

REDWOOD

GREEN

WHITE

GRAY

*Exact representation of slat colors in printing is difficult. Please refer to actual color samples for final matching

